88.6 (3.49)

ACCURACY • PRESSURE MEASUREMENT

psi (Gauge Pressure)

▶ 18 to 28° C

0 to 30% of Range: ±(0.01% of Full Scale) 30 to 110% of Range: ±(0.035% of Reading)

Vacuum*: ±(0.05% of Full Scale**)

▶-20 to 50° C

0 to 30% of Range: ±(0.015% of Full Scale) 30 to 110% of Range: ±(0.050% of Reading) Vacuum*: ±(0.05% of Full Scale**) Includes all effects of linearity, hysteresis, repeatability, temperature, and stability for one year.

All models indicate vacuum, but vacuum specification applies to 30, 100, and 300 psi models only.

Not recommended for continuous use at high vacuum. Refer to XP2i-DP data sheet for gauges that are intended for continuous high vacuum use.

The BARO option allows you to toggle between gauge and

absolute pressure.

* Applies to 300 psi and lower ranges only. Vacuum Range = -14.5 psi.

** Full Scale is the numerical value of the positive pressure range.

psiA (Absolute Pressure with BARO Option)

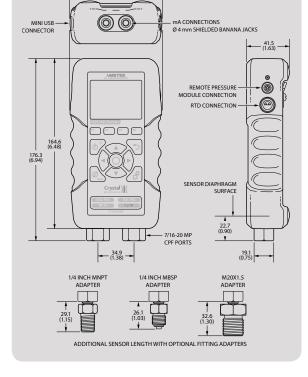
▶ All absolute accuracies are equivalent to the gauge pressure accuracies, except as noted below.

30 psi Range: Gauge Accuracy + 0.005 psiA 100 psi Range: Gauge Accuracy +0.002 psiA

ADVANCED PRESSURE MODULES

We offer a range of fully calibrated Advanced Pressure Modules to supplement the HPC40 Series' built-in pressure sensors. Full scale pressure range is from 30 to 15000 psi, with accuracies from \pm 0.025 % rdg, and fully temperature compensated from -20 to 50 °C.

APM CPF Series Pressure Modules



5487.H 2102 • HPC40 Series psi Page 1 of 7





DIFFERENTIAL PRESSURE

The Tare function can improve differential pressure measurement uncertainties. Requires the use of an equalizing valve.

Full Scale Range of Both Sensors	The Greater of (+/-)									
psi	psi	mbar	inH ₂ O	mmH ₂ O	_	% of DP Reading				
30	0.0005	0.04	0.014	0.4						
100	0.0015	0.10	0.04	1.0						
300	0.005	0.4	0.14	4.0						
1000	0.02	1.0	0.4	10.0	or	0.035%				
3000	0.05	4.0	1.4	n/a						
10000	0.2	10.0	4.0	n/a						
15000	0.3	15.0	6.0	n/a						

Unit is enabled in CrystalControl

▶ Without tare function:

±(0.05% of static line pressure reading)

PRESSURE SENSOR

Wetted Materials: (WRENCH TIGHT) 316 stainless steel

(FINGER TIGHT) 316 stainless steel

and Viton® (internal o-ring)

Diaphragm Seal Fluid: Silicone Oil

Connection: Crystal CPF Female

All welded, with a permanently filled diaphraam seal.

Metal to metal cone seal; O-ring can be removed if necessary.

1/4" medium pressure tube system compatible with HIP LM4 and LF4 Series, Autoclave Engr SF250CX Male and Female Series.

1/4" male NPT adapter included unless BSP, M20, or 15KPSI

is specified.

BAROMETRIC REFERENCE (BARO)

Accuracy: ± 0.00725 psi, ± 0.5 mbar

Range: 10.153 to 15.954 psiA,

700.0 to 1100.0 mbarA

Units and Resolution: psi..

inHg..... 0.001 mmHg 0.01

Pressure Connection: Cylindrical sensor fitting of 5.8mm

OD. A flexible 4.8 mm [3/16"] ID

tube is recommended to connect for

for calibration.

Includes all effects of linearity, hysteresis, repeatability, temperature, and stability for one year.

Exposure to environmental extremes of temperature, shock, and/ or vibration may warrant a more frequent recertification period.

Other units available depending on the installed modules.



HPC40 Series Calibrator **psi**

STANDARD DELIVERY

- HPC41 or HPC42
- ISO 17025 Accredited Calibration Certificate, NIST Traceable
- 4 x AA batteries
- Your choice of adapters (NPT, BSP, and M20)
- Protective Boot
- Test Leads, red and black with clips
- Velco strap
- · User manual
- Mini-USB Cable

COMPLEMENTARY PRODUCTS

Crystal Engineering offers a wide range of products that work with the HPC40 Series:

- · Fittings that connect without tools, safely and without leaks
- Lightweight, super flexible high pressure hoses
- Fitting kits and adapters
- Pneumatic hand pumps
- Hydraulic hand pumps
- Portable pressure comparators

5487.H 2102 • HPC40 Series psi Page 2 of 7



Crystal \

HPC40 Series Calibrator **psi**

mA CONNECTIONS Ø 4 mm SHIELDED BANANA JACKS

CURRENT & VOLTAGE MEASUREMENT

Connection: 4 mm jacks Maximum Voltage: 45 VDC

Current (mA) Input

Accuracy: ±(0.015% of rdg + 0.002 mA)

mA Range: 0 to 55 mA Percent Range: 0-20, 4-20, 10-50

Max Allowable Current: 60 mA

Resolution: 0.001 mA or 0.01%

Units: mA and %

Input Resistance: $< 17.2 \Omega$ Voltage Burden @ 20mA: < 0.35 V Voltage Burden @ 50mA: < 0.86 V

HART Resistor: 250 Ω

Includes all effects of linearity, hysteresis, repeatability, temperature, and stability for one year

Inputs protected by a resettable fuse.

mA can be displayed as a percentage, where 0 to 100% corresponds to either 0 to 20, 4 to 20, or 10 to 50 mA.

Jacks are compatible with safety sheathed banana plugs.

Current (mA) Output

Accuracy: ± (0.015 of rdg + 0.002 mA)

Range: 0 to 25 mA Step Time: 1 to 999 seconds Ramp Time: 5 to 999 seconds With internal or external loop supply.

Voltage (VDC) Input

Accuracy: ±(0.015 % of rdg + 2 mV)

Range: 0 to 30 VDC Resolution: 0.001 VDC Input Impedance: > 1 MOhm

Includes all effects of linearity, hysteresis, repeatability,

temperature, and stability for one year

Loop Power

Fixed Output: 24 VDC

Voltage Output Accuracy: ± 10% Maximum Output Current: 25 mA

Switch Test

Switch Type: Dry Contact Closed State Resistance: $< 1K \Omega$ Open State Resistance: > 100K Ω Sample Rate: 10 Hz

Switch test screen reports switch open, close, and deadband values

5487.H 2102 • HPC40 Series psi

Page 3 of 7



TEMPERATURE MEASUREMENT

Accuracy: ±(0.015% of rdg) + 0.02 Ohm

Range: 0 - 400 Ohms Resolution: 0.01 on all scales Units: °C, K, °F, R, Ω

TCR: $0.003850 \Omega/\Omega/^{\circ}C$ (IEC 60751)

Wiring: 2-, 3-, and 4-wire support

Connection: Lemo Plug, 1S Series, 304 insert configuration

The proper selection of the RTD sensing element is very important as the error associated with this device is the majority of the overall system measurement uncertainty. IEC 751 is the standard that defines the temperature versus resistance for 100 Ω , 0.00385 $\Omega/\Omega/^{\circ}$ C platinum RTDs. IEC 751 defines two classes of RTDs: Class A and B. Class A RTDs operate over the -200 to 630°C range versus -200 to 800°C for the Class B elements. For example, the Class A uncertainty is about half that of the Class B elements as illustrated in the following table.

				Cla	ss A			Class B			
Temperature °C	HPC40 Series Uncertainty		Class A Uncertainty		HPC40 + Class A Uncertainty		Class B Uncertainty		HPC40 + Class B Uncertainty		
	±Ω	±°C	±Ω	±°C	±Ω	±°C	±Ω	±°C	±Ω	±°C	
-200	0.02	0.05	0.24	0.55	0.24	0.55	0.56	1.30	0.56	1.30	
0	0.04	0.09	0.06	0.15	0.07	0.17	0.12	0.30	0.12	0.31	
200	0.05	0.13	0.2	0.55	0.21	0.56	0.48	1.30	0.48	1.31	
400	0.06	0.17	0.33	0.95	0.33	0.96	0.79	2.30	0.79	2.31	
600	0.07	0.21	0.43	1.35	0.44	1.37	1.06	3.30	1.06	3.31	
800	0.08	0.25	0.52	1.75	0.53	1.77	1.28	4.30	1.28	4.31	

DATA/COMMUNICATION

Digital Interface: mini-USB

The mini USB will power the HPC40 Series with or without the batteries installed.

Includes all effects of linearity, hysteresis, repeatability, temperature, and stability for one year.

Ordering Information table on page 6.

To order a non-calibrated sensor from -45 to 150 °C, order part

number 127387. To order a system calibrated sensor, see the

DISPLAY

Screen: 320 x 240 pixel graphical display

LCD readable in sunlight.

Display Rate: 3 readings/second (standard)

10 readings/second (switch test and peak hi/lo modes)



TEMPERATURE SENSORS

We offer 2 complete system calibrated temperature sensors for HPC40 series, taking full advance of the "reference thermometer" like RTD input. Both sensors are 4 x 250 mm sensors with handle, cord, and LEMO connector., and ready to use with HPC40 Series.

T2: -45 to 150 °C

T3: -45 to 400 °C

T2 & T3 options are delivered with 17025 accredited system calibration certificate, combining HPC and temperature sensor uncertainties. Correction factors (CvD) will be calculated, and entered into the HPC40 Series.



5487.H 2102 • HPC40 Series psi Page 4 of 7





HPC40 Series Calibrator **psi**

POWER

Туре	Cell Voltage
Alkaline	1.5 V
NiMH	1.2 V
Lithium	1.5 V

Battery Life: >12 hours non-sourcing

Uses 4 alkaline AA (LR6) batteries

>8 hours when sourcing 12 mA

Recharge Time: 16 hours* (Using Eneloop 2100 mA hr)

* Charging is done through USB, except when supplying loop power in mA, Int. Pwr. Mode.

ENCLOSURE

Weight: 689 g (24.3 oz)

Weight is for dual sensor model with protective boot installed.

Rating: IP65

LCD protected from impact damage by 0.5 mm (0.02") thick

Housing: Machined Aluminum

Keypad and Labels: UV Resistant Silicone

OPERATING TEMPERATURE

Temperature Range: -20 to 50° C (-4 to 122° F)

< 95% RH, non-condensing. No change in pressure, electrical, or temperature accuracy over operating temperature range. Gauge must be zeroed to achieve rated specification.

STORAGE TEMPERATURE

Temperature Range: -40 to 75° C (-40 to 167° F)

Batteries should be removed if stored for more than one month.

SPECIAL FEATURES

The following requires the use of our free **CrystalControl** software

Remove: Unwanted pressure units.

Auto Off: Adjust automatic shutoff settings.

Calibration: Calibrate the modules and enter new Calibrated On and Calibration Due dates.

User Defined Unit: Define and display any pressure units not included, or to use the gauge to display force,

level or other pressure related parameters.

CERTIFICATIONS



HPC40 Series complies with the Electromagnetic Compatibility and the Pressure Equipment Directives.



HPC40 Series complies with the Australian Radiocommunications (Electromagnetic Compatibility) Standard 2008.

5487.H 2102 • HPC40 Series psi Page 5 of 7



HPC40 Series Calibrator **psi**

RANGE & RESOLUTION TABLE

Display Resolution kPa MPa pressure 30PSI 30 3.0 x 0.001 0.01 0.001 0.01 1 0.0001 0.0001 0.1 0.01 100PSI 100 2.0 x 0.001 0.1 0.01 0.1 0.0001 0.0001 0.1 0.01 0.00001 300PSI 300 2.0 x 0.01 0.1 0.01 0.1 0.001 0.001 0.1 0.0001 1KPSI 1000 2.0 x 0.01 0.1 0.001 0.001 0.0001 3KPSI 3000 1.5 x 0.1 0.1 0.01 0.01 0.001 10KPSI 10 000 1.5 x 0.1 0.01 0.01 0.001 15KPSI 15 000 0.1 0.01 0.01 0.001 1.3 x

(Add one digit of resolution for differential mode.)

CPF Adapter Fitting is not included.

ORDERING INFORMATION



HPC42-3KPSI-10KPSI-BAR0-BSP-T3...Dual Sensor (3000 psi/10 000 psi) HPC40 with the BARO option, a 1/4" BSP pressure fitting, and STS050 Probe temperature sensor.

HPC42-1KPSI-10KPSI-GWX-W Dual Sensor (1000 psi/10 000 psi) HPC40 with a 1/4" NPT

pressure fitting; a System G pump system; and a waterproof

carrying case.

▶ Ordering a Pump System Only

Any pump system, carrying case, and connection fittings for an HPC40 Series calibrator may be ordered separately from the gauge. Enter HPC40-NONE followed by the Pump System part number and the Carrying Case option code.

SAMPLE PART NUMBERS

HPC40-NONE-GWX-W System G pump system with a waterproof carrying case.

Pump System*	Carrying Case [~]
No Pump (omit)	
System AAXX	Aluminum (omit)
System AAHX	WaterproofW
System BBXX	~ The Waterproof Case is
System BBHX	an <i>option</i> for Systems A, B, and C only.
System CCXX	The Waterproof Case is
System CCHX	the only option for Systems
System DDOX	G and H.
System DDWX	
System EEOX	
System FFOV	
System FFWV	
System GGOX	
System GGWX	
System HHOX	

AMETEK offers a variety of solutions for pressure generation and measurement. Our line of products for pressure generation includes everything from small pneumatic hand pumps to a precision, hydraulic pressure comparator capable of generating up to 15 000 psi / 1000 bar/100 MPa.

All of our pumps may be ordered as part of a Pump System, complete with an HPC40 Series and delivered in a sturdy carrying case with custom insert.

Refer to the following page for a more detailed description of each pump system.

5487.H 2102 • HPC40 Series psi Page 6 of 7



HPC40 Series Calibrator **psi**

PUMP SYSTEMS OVERVIEW

Pump									Case Options
System	Part Number	Pressure Range	Pneumatic	Hydraulic	Hand Pump	Bench Top	Included Pump	Aluminum	Waterproof (Pelican Case)
Sustan A	AXX	0 to 30psi / 2 bar	•		-		T-960-CPF	(c	■
System A	AHX	0 to 580 psi /40 bar	-		•		T-970-CPF	•	•
System B	BXX	-25 inHg to 30 psi /-0.85 to 2 bar	•		•		T-965-CPF	• (0	■
System 6	внх	-27 inHg to 580 psi /-0.91 to 40 bar	bar =		•		T-975-CPF	•	•
System C	CXX	0 to 3000 psi /200 bar		Oil)	•		T-620-CPF	• (c	■
System C	СНХ	0 to 5000 psi /350 bar		■ (Oil)	•		T-620H-CPF		•
System D	DOX	0 to 5000 psi /350 bar		■ (Oil)		•	P-018-CPF	•	
System D	DWX	0 to 5000 psi /350 bar		■ (Water)		•	1	-	
System E	EOX	0 to 10 000 psi /700 bar		■ (Oil)			P014-CPF	•	
System F	FOV	0 to 15 000 psi/1000 bar		■ (Oil)		-	T-1-CPF	-	
System r	FWV	0 to 15 000 psi /1000 bar		■ (Water)		•	A.	•	
System G	GOX	0 to 15 000 psi /1000 bar		Oil)		•	GaugeCalHP		•
System d	GWX	0 to 15 000 psi / 1000 bar		■ (Water)		•			•
System H	нох	-27 inHg to 580 psi /-0.91 to 40 bar	•		•		T-975-CPF — (and)		•
Јузіені П	1107	0 to 5000 psi /350 bar		■ (Oil)	•		T-620H-CPF		•

© 2021 Crystal Engineering Corporation 708 Fiero Lane, Suite 9, San Luis Obispo, California 93401-8701

5487.H 2102 • HPC40 Series psi Page 7 of 7 **AMETEK**® SENSORS, TEST & CALIBRATION

ACCURACY • PRESSURE MEASUREMENT

MPa (Gauge Pressure)

▶ 18 to 28° C

0 to 30% of Range: ±(0.01% of Full Scale) 30 to 110% of Range: ±(0.035% of Reading)

Vacuum*: ±(0.05% of Full Scale**)

▶-20 to 50° C

0 to 30% of Range: ±(0.015% of Full Scale) 30 to 110% of Range: ±(0.050% of Reading)

Vacuum*: ±(0.05% of Full Scale**)

* Applies to 3 MPa and lower ranges only. Vacuum Range = -1 MPa.

** Full Scale is the numerical value of the positive pressure range.

MPaA (Absolute Pressure with BARO Option)

▶ All absolute accuracies are equivalent to the gauge pressure accuracies, except as noted below.

300 kPa Range: Gauge Accuracy + 0.03 kPaA 1 MPa Range: Gauge Accuracy +0.00001 MPaA

ADVANCED PRESSURE MODULES

We offer a range of fully calibrated Advanced Pressure Modules to supplement the HPC40 Series' built-in pressure sensors. Full scale pressure range is from 300 kPa to 100 MPa, with accuracies from \pm 0.025 % rdg, and fully temperature compensated from -20 to 50 °C.

APM CPF Series Pressure Modules


Includes all effects of linearity, hysteresis, repeatability, temperature, and stability for one year.

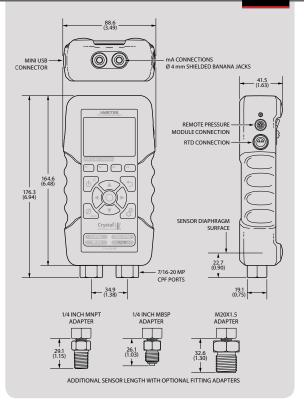
 ${\bf All\ models\ indicate\ vacuum,}\ but\ vacuum\ specification\ applies\ to$ 300 kPa, 1 MPa, and 3 MPa models only.

Not recommended for continuous use at high vacuum. Refer to XP2i-DP data sheet for gauges that are intended for continuous high vacuum use.

The BARO option allows you to toggle between gauge and

absolute pressure.





5488.H 2102 • HPC40 Series MPa Page 1 of 7

DIFFERENTIAL PRESSURE

The Tare function can improve differential pressure measurement uncertainties. Requires the use of an equalizing valve.

Full Scale Range of Both Sensors	The Greater of (+/-)								
MPa	psi	mbar	inH₂O	mmH ₂ O					
300 (kPa)	0.0005	0.04	0.014	0.4					
1	0.0015	0.10	0.04	1.0					
3	0.005	0.4	0.14	4.0					
10	0.02	1.0	0.4	10.0					
30	0.05	4.0	1.4	n/a					
70	0.2	10.0	4.0	n/a					
100	0.3	15.0	6.0	n/a					

% of DP Reading 0.035% 01

Unit is enabled in CrystalControl

▶ Without tare function:

±(0.05% of static line pressure reading)

PRESSURE SENSOR

Wetted Materials: (WRENCH TIGHT) 316 stainless steel

(FINGER TIGHT) 316 stainless steel and Viton® (internal o-ring)

Diaphragm Seal Fluid: Silicone Oil

Connection: Crystal CPF Female

All welded, with a permanently filled diaphragm seal.

Metal to metal cone seal; O-ring can be removed if necessary.

1/4" medium pressure tube system compatible with HIP LM4 and LF4 Series, Autoclave Engr SF250CX Male and Female Series.

1/4" male NPT adapter included unless BSP, M20, or 100MPA

BAROMETRIC REFERENCE (BARO)

Accuracy: ± 0.5 mbar, ± 0.00725 psi

Range: 700.0 to 1100.0 mbarA,

10.153 to 15.954 psiA

Units and Resolution: mbar..... 0.1

psi..... 0.001 inHg...... 0.001 mmHg 0.01

Pressure Connection: Cylindrical sensor fitting of 5.8mm

OD. A flexible 4.8 mm [3/16"] ID

tube is recommended to connect for

for calibration.

Includes all effects of linearity, hysteresis, repeatability,

temperature, and stability for one year.

Exposure to environmental extremes of temperature, shock, and/

 $or \ vibration \ may \ warrant \ a \ more \ frequent \ recertification \ period.$ Other units available depending on the installed modules.



STANDARD DELIVERY

- HPC41 or HPC42
- ISO 17025 Accredited Calibration Certificate, NIST Traceable
- 4 x AA batteries
- Your choice of adapters (NPT, BSP, and M20)
- Protective Boot
- Test Leads, red and black with clips
- Velco strap
- User manual
- Mini-USB Cable

COMPLEMENTARY PRODUCTS

Crystal Engineering offers a wide range of products that work with the HPC40 Series:

- Fittings that connect without tools, safely and without leaks
- Lightweight, super flexible high pressure hoses
- Fitting kits and adapters
- · Pneumatic hand pumps
- Hydraulic hand pumps

• Portable pressure comparators

5488.H 2102 • HPC40 Series MPa Page 2 of 7

Crystal \

HPC40 Series Calibrator **MPa**

mA CONNECTIONS Ø 4 mm SHIELDED BANANA JACKS

CURRENT & VOLTAGE MEASUREMENT

Connection: 4 mm iacks Maximum Voltage: 45 VDC

Current (mA) Input

Accuracy: ±(0.015% of rdg + 0.002 mA)

mA Range: 0 to 55 mA

Percent Range: **0-20, 4-20, 10-50**

Max Allowable Current: 60 mA

Resolution: **0.001 mA or 0.01%**

Units: mA and %

Input Resistance: < 17.2 Ω Voltage Burden @ 20mA: < 0.35 V

Voltage Burden @ 50mA: < 0.86 V HART Resistor: 250 Ω

Current (mA) Output

Voltage (VDC) Input

Accuracy: ± (0.015 of rdg + 0.002 mA)

Range: 0 to 25 mA

Step Time: 1 to 999 seconds

Ramp Time: 5 to 999 seconds

Accuracy: ±(0.015 % of rdg + 2 mV)

Range: 0 to 30 VDC

Resolution: 0.001 VDC

Input Impedance: > 1 MOhm

Loop Power

Maximum Output Current: 25 mA

Fixed Output: 24 VDC Voltage Output Accuracy: ± 10%

Includes all effects of linearity, hysteresis, repeatability, temperature, and stability for one year.

Inputs protected by a resettable fuse.

mA can be displayed as a percentage, where 0 to 100% corresponds to either 0 to 20, 4 to 20, or 10 to 50 mA.

Jacks are compatible with safety sheathed banana plugs.

With internal or external loop supply.

Includes all effects of linearity, hysteresis, repeatability,

temperature, and stability for one year.

Switch Test

Switch Type: **Dry Contact**

Closed State Resistance: < 1K O

Open State Resistance: > 100K Ω

Sample Rate: 10 Hz

Switch test screen reports switch open, close, and deadband values.

5488.H 2102 • HPC40 Series MPa

Page 3 of 7

AMETEK®



TEMPERATURE MEASUREMENT

Accuracy: ±(0.015% of rdg) + 0.02 Ohm

Range: 0 - 400 Ohms Resolution: 0.01 on all scales

Units: °C, K, °F, R, Ω

TCR: $0.003850 \Omega/\Omega/^{\circ}C$ (IEC 60751) Wiring: 2-, 3-, and 4-wire support

Connection: Lemo Plug, 1S Series, 304 insert configuration

The proper selection of the RTD sensing element is very important as the error associated with this device is the majority of the overall system measurement uncertainty. IEC 751 is the standard that defines the temperature versus resistance for 100Ω , $0.00385~\Omega/\Omega/^{\circ}$ C platinum RTDs. IEC 751 defines two classes of RTDs: Class A and B. Class A RTDs operate over the $-200\ to\ 630^{\circ}\text{C range versus }-200\ to\ 800^{\circ}\text{C for the Class B elements. For example, the Class A uncertainty is about half that}$ of the Class B elements as illustrated in the following table.

			Class A Class B							
Temperature °C	HPC40 Series Uncertainty		Class A Uncertainty		HPC40 + Class A Uncertainty		Class B Uncertainty		HPC40 + Class B Uncertainty	
C	±Ω	±°C	±Ω	±°C	±Ω	±°C	±Ω	±℃	±Ω	±°C
-200	0.02	0.05	0.24	0.55	0.24	0.55	0.56	1.30	0.56	1.30
0	0.04	0.09	0.06	0.15	0.07	0.17	0.12	0.30	0.12	0.31
200	0.05	0.13	0.2	0.55	0.21	0.56	0.48	1.30	0.48	1.31
400	0.06	0.17	0.33	0.95	0.33	0.96	0.79	2.30	0.79	2.31
600	0.07	0.21	0.43	1.35	0.44	1.37	1.06	3.30	1.06	3.31
800	0.08	0.25	0.52	1.75	0.53	1.77	1.28	4.30	1.28	4.31

DATA/COMMUNICATION

Digital Interface: mini-USB

The mini USB will power the HPC40 Series with or without the

Includes all effects of linearity, hysteresis, repeatability, temperature, and stability for one year.

To order a non-calibrated sensor from -45 to 150 °C, order part

number 127387. To order a system calibrated sensor, see the

batteries installed.

DISPLAY

Screen: 320 x 240 pixel graphical display

LCD readable in sunlight.

Display Rate: 3 readings/second (standard)

10 readings/second (switch test and peak hi/lo modes)



TEMPERATURE SENSORS

We offer 2 complete system calibrated temperature sensors for HPC40 series, taking full advance of the "reference thermometer" like RTD input. Both sensors are 4 x 250 mm sensors with handle, cord, and LEMO connector., and ready to use with HPC40 Series.

T2: -45 to 150 °C T3: -45 to 400 °C

T2 & T3 options are delivered with 17025 accredited system calibration certificate, combining HPC and temperature sensor uncertainties. Correction factors (CvD) will be calculated, and entered into the HPC40 Series.



5488.H 2102 • HPC40 Series MPa

Page 4 of 7



POWER

Туре	Cell Voltage
Alkaline	1.5 V
NiMH	1.2 V
Lithium	1.5 V

Battery Life: >12 hours non-sourcing

Uses 4 alkaline AA (LR6) batteries. >8 hours when sourcing 12 mA

Recharge Time: 16 hours* (Using Eneloop 2100 mA hr)

* Charging is done through USB, except when supplying loop power in mA, Int. Pwr. Mode.

ENCLOSURE

Weight: 689 g (24.3 oz) Rating: IP65

Housing: Machined Aluminum

Keypad and Labels: UV Resistant Silicone

Weight is for dual sensor model with protective boot installed.

LCD protected from impact damage by 0.5 mm (0.02") thick polycarbonate lens.

OPERATING TEMPERATURE

Temperature Range: -20 to 50° C (-4 to 122° F)

< 95% RH, non-condensing. No change in pressure, electrical, or temperature accuracy over operating temperature range Gauge must be zeroed to achieve rated specification.

STORAGE TEMPERATURE

Temperature Range: -40 to 75° C (-40 to 167° F)

Batteries should be removed if stored for more than one month.

SPECIAL FEATURES

The following requires the use of our free CrystalControl software

Remove: Unwanted pressure units.

Auto Off: Adjust automatic shutoff settings.

Calibration: Calibrate the modules and enter new Calibrated On and Calibration Due dates.

User Defined Unit: Define and display any pressure units not included, or to use the gauge to display force,

level or other pressure related parameters.

CERTIFICATIONS

HPC40 Series complies with the Electromagnetic Compatibility and the Pressure Equipment Directives.



HPC40 Series complies with the Australian Radiocommunications (Electromagnetic Compatibility) Standard 2008.

5488.H 2102 • HPC40 Series MPa

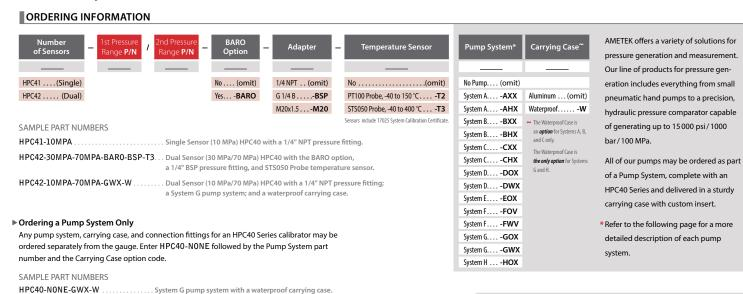




RANGE & RESOLUTION TABLE

			Display Re	solution			
P/N	Range (MPa)	Over- pressure	MPa	kPa	bar	mbar	
300KPA	300(kPa)	3.0 x		0.01	0.0001	0.1	
1MPA	1	2.0 x	0.00001	0.01	0.0001	0.1	
3MPA	3	2.0 x	0.0001	0.1	0.001	1	
10MPA	10	2.0 x	0.0001	0.1	0.001		
30MPA	30	1.5 x	0.001	1	0.01		
70MPA	70	1.5 x	0.001	1	0.01		
100MPA	100	1.3 x	0.001	1	0.01	CPF A	dapter Fitting is not

(Add one digit of resolution for differential mode.)



5488.H 2102 • HPC40 Series MPa Page 6 of 7





PUMP SYSTEMS OVERVIEW

Pump									Case Options
System	Part Number	Pressure Range	Pneumatic	Hydraulic	Hand Pump	Bench Top	Included Pump	Aluminum	Waterproof (Pelican Case)
System A	AXX	0 to 30psi /2 bar	•		•		T-960-CPF	•	■
System A	AHX	0 to 580 psi /40 bar	•		•		T-970-CPF	•	•
System B	BXX	-25 inHg to 30 psi /-0.85 to 2 bar	-		•		T-965-CPF	- (c	■
System b	внх	-27 inHg to 580 psi /-0.91 to 40 bar			-		T-975-CPF	• `	•
System C	CXX	0 to 3000 psi/200 bar		■ (Oil)	-		T-620-CPF	- (c	■
System C	CHX	0 to 5000 psi /350 bar		■ (Oil)	•		T-620H-CPF	•	•
System D	DOX	0 to 5000 psi/350 bar		Oil)		-	P-018-CPF	•	
System B	DWX	0 to 5000 psi /350 bar		■ (Water)		-	1	-	
System E	EOX	0 to 10 000 psi /700 bar		■ (Oil)		•	P014-CPF	•	
System F	FOV	0 to 15 000 psi /1000 bar		■ (Oil)		-	T-1-CPF	•	
System	FWV	0 to 15 000 psi /1000 bar		■ (Water)		-	2	-	
System G	GOX	0 to 15 000 psi /1000 bar		(Oil)		-	GaugeCalHP		•
System d	GWX	0 to 15 000 psi /1000 bar		■ (Water)		-			•
System H	НОХ	-27 inHg to 580 psi /-0.91 to 40 bar	•		•		T-975-CPF — (and)		•
System n	110X	0 to 5000 psi /350 bar		■ (Oil)	•		T-620H-CPF		•

© 2021 Crystal Engineering Corporation 708 Fiero Lane, Suite 9, San Luis Obispo, California 93401-8701

5488.H 2102 • HPC40 Series MPa Page 7 of 7 AMETEK®
SENSORS, TEST & CALIBRATION



ACCURACY • PRESSURE MEASUREMENT

bar (Gauge Pressure)

▶ 18 to 28° C

0 to 30% of Range: ±(0.01% of Full Scale) 30 to 110% of Range: ±(0.035% of Reading)

Vacuum*: ±(0.05% of Full Scale**)

▶-20 to 50° C

0 to 30% of Range: ±(0.015% of Full Scale)

30 to 110% of Range: ±(0.050% of Reading)

Vacuum*: ±(0.05% of Full Scale**)

Includes all effects of linearity, hysteresis, repeatability, temperature, and stability for one year.

All models indicate vacuum, but vacuum specification applies to 3, 10, and 30 bar models only.

Not recommended for continuous use at high vacuum.

Refer to XP2i-DP data sheet for aquaes that are intended for continuous high vacuum use.

The BARO option allows you to toggle between gauge and absolute pressure.

barA (Absolute Pressure with BARO Option)


▶ All absolute accuracies are equivalent to the gauge pressure accuracies, except as noted below.

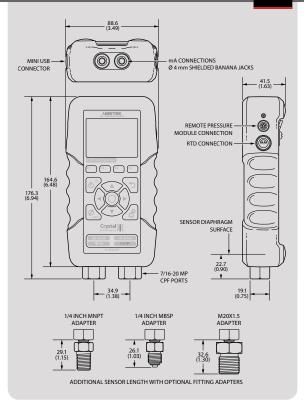
3 bar Range: Gauge Accuracy + 0.0003 barA 10 bar Range: Gauge Accuracy +0.0001 barA

ADVANCED PRESSURE MODULES

We offer a range of fully calibrated Advanced Pressure Modules to supplement the HPC40 Series' built-in pressure sensors. Full scale pressure range is from 3 to 1000 bar, with accuracies from \pm 0.025 % rdg, and fully temperature compensated from -20 to 50 °C.

APM CPF Series Pressure Modules





5488.H 2102 • HPC40 Series bar Page 1 of 7



^{*} Applies to 30 bar and lower ranges only. Vacuum Range = -1.0 bar.

^{**} Full Scale is the numerical value of the positive pressure range.

DIFFERENTIAL PRESSURE

The Tare function can improve differential pressure measurement uncertainties. Requires the use of an equalizing valve.

Full Scale Range of Both Sensors		The Greater of (+/-)					
bar	psi	mbar	inH ₂ O	mmH ₂ O			
3	0.0005	0.04	0.014	0.4			
10	0.0015	0.10	0.04	1.0			
30	0.005	0.4	0.14	4.0			
100	0.02	1.0	0.4	10.0			
300	0.05	4.0	1.4	n/a			
700	0.2	10.0	4.0	n/a			
1000	0.3	15.0	6.0	n/a			

% of DP Reading 0.035%

Unit is enabled in CrystalControl

▶ Without tare function:

 \pm (0.05% of static line pressure reading)

PRESSURE SENSOR

Wetted Materials: (WRENCH TIGHT) 316 stainless steel

(FINGER TIGHT) 316 stainless steel

and Viton® (internal o-ring)

Diaphragm Seal Fluid: Silicone Oil

Connection: Crystal CPF Female

All welded, with a permanently filled diaphragm seal.

Metal to metal cone seal; O-ring can be removed if necessary.

LF4 Series, Autoclave Engr SF250CX Male and Female Series.

1/4" male NPT adapter included unless BSP, M20, or 1KBAR

is specified.

■BAROMETRIC REFERENCE (BARO)

Accuracy: ± 0.5 mbar, ± 0.00725 psi

Range: 700.0 to 1100.0 mbarA,

10.153 to 15.954 psiA

Units and Resolution: psi..... 0.001

inHg..... 0.001 mmHg 0.01 mbar..... 0.1

Pressure Connection: Cylindrical sensor fitting of 5.8mm OD. A flexible 4.8 mm [3/16"] ID

tube is recommended to connect for

for calibration.

Includes all effects of linearity, hysteresis, repeatability, temperature, and stability for one year.

Exposure to environmental extremes of temperature, shock, and/ or vibration may warrant a more frequent recertification period.

Other units available depending on the installed modules.



STANDARD DELIVERY

- HPC41 or HPC42
- ISO 17025 Accredited Calibration Certificate, NIST Traceable
- 4 x AA batteries
- Your choice of adapters (NPT, BSP, and M20)
- Protective Boot
- Test Leads, red and black with clips
- Velco strap
- User manual
- Mini-USB Cable

COMPLEMENTARY PRODUCTS

Crystal Engineering offers a wide range of products that work with the HPC40 Series:

- Fittings that connect without tools, safely and without leaks
- Lightweight, super flexible high pressure hoses
- Fitting kits and adapters
- Pneumatic hand pumps
- Hydraulic hand pumps
- Portable pressure comparators

5488.H 2102 • HPC40 Series bar Page 2 of 7



Crystal \

HPC40 Series Calibrator bar

mA CONNECTIONS Ø 4 mm SHIELDED BANANA JACKS

CURRENT & VOLTAGE MEASUREMENT

Connection: 4 mm jacks Maximum Voltage: 45 VDC

Current (mA) Input

Accuracy: ±(0.015% of rdg + 0.002 mA)

mA Range: 0 to 55 mA

Percent Range: 0-20, 4-20, 10-50 Max Allowable Current: 60 mA

Resolution: 0.001 mA or 0.01%

Units: mA and % Input Resistance: < 17.2 Ω

Voltage Burden @ 20mA: < 0.35 V

Voltage Burden @ 50mA: < 0.86 V HART Resistor: 250 Ω

Current (mA) Output

Accuracy: ± (0.015 of rdg + 0.002 mA)

Range: 0 to 25 mA

Step Time: 1 to 999 seconds

Ramp Time: 5 to 999 seconds

Voltage (VDC) Input

Accuracy: ±(0.015 % of rdg + 2 mV)

Range: 0 to 30 VDC

Resolution: 0.001 VDC Input Impedance: > 1 MOhm

Loop Power

Fixed Output: 24 VDC Voltage Output Accuracy: ±10%

Maximum Output Current: 25 mA

Includes all effects of linearity, hysteresis, repeatability, temperature, and stability for one year.

Inputs protected by a resettable fuse.

mA can be displayed as a percentage, where 0 to 100% corresponds to either 0 to 20, 4 to 20, or 10 to 50 mA.

Jacks are compatible with safety sheathed banana pluas.

With internal or external loop supply.



Includes all effects of linearity, hysteresis, repeatability, temperature, and stability for one year.

Switch Test

Switch Type: Dry Contact

Closed State Resistance: $< 1 K \Omega$ Open State Resistance: > 100K Ω

Sample Rate: 10 Hz

Switch test screen reports switch open, close, and

5488.H 2102 • HPC40 Series bar

Page 3 of 7

■TEMPERATURE MEASUREMENT

Accuracy: \pm (0.015% of rdg) + 0.02 Ohm

Range: 0 - 400 Ohms Resolution: 0.01 on all scales

> Units: °C, K, °F, R, Ω TCR: $0.003850 \Omega/\Omega/^{\circ}C$ (IEC 60751)

Wiring: 2-, 3-, and 4-wire support

Connection: Lemo Plug, 1S Series, 304 insert configuration

The proper selection of the RTD sensing element is very important as the error associated with this device is the majority of the overall system measurement uncertainty. IEC 751 is the standard that defines the temperature versus resistance for 100Ω , $0.00385~\Omega/\Omega/^{\circ}$ C platinum RTDs. IEC 751 defines two classes of RTDs: Class A and B. Class A RTDs operate over the -200 to 630°C range versus -200 to 800°C for the Class B elements. For example, the Class A uncertainty is about half that of the Class B elements as illustrated in the following table.

				Cla	ss A					
Temperature °C	HPC40 Series Uncertainty		Class A H Uncertainty			+ Class A tainty	Class B Uncertainty		HPC40 + Class B Uncertainty	
C	±Ω	±°C	±Ω	±°C	±Ω	±°C	±Ω	±°C	±Ω	±°C
-200	0.02	0.05	0.24	0.55	0.24	0.55	0.56	1.30	0.56	1.30
0	0.04	0.09	0.06	0.15	0.07	0.17	0.12	0.30	0.12	0.31
200	0.05	0.13	0.2	0.55	0.21	0.56	0.48	1.30	0.48	1.31
400	0.06	0.17	0.33	0.95	0.33	0.96	0.79	2.30	0.79	2.31
600	0.07	0.21	0.43	1.35	0.44	1.37	1.06	3.30	1.06	3.31
800	0.08	0.25	0.52	1.75	0.53	1.77	1.28	4.30	1.28	4.31

DATA/COMMUNICATION

Digital Interface: mini-USB

The mini USB will power the HPC40 Series with or without the batteries installed.

Includes all effects of linearity, hysteresis, repeatability,

To order a non-calibrated sensor from -45 to 150 ℃, order part

number 127387. To order a system calibrated sensor, see the

temperature, and stability for one year.

Ordering Information table on page 6.

DISPLAY

Screen: 320 x 240 pixel graphical display

LCD readable in sunlight.

Display Rate: 3 readings/second (standard)

10 readings/second (switch test and peak hi/lo modes)



TEMPERATURE SENSORS

We offer 2 complete system calibrated temperature sensors for HPC40 series, taking full advance of the "reference thermometer" like RTD input. Both sensors are 4×250 mm sensors with handle, cord, and LEMO connector., and ready to use with HPC40 Series.

T2: -45 to 150 °C

T3: -45 to 400 °C

T2 & T3 options are delivered with 17025 accredited system calibration certificate, combining HPC and temperature sensor uncertainties. Correction factors (CvD) will be calculated, and entered into the HPC40 Series.



5488.H 2102 • HPC40 Series bar Page 4 of 7





POWER

Type	Cell Voltage
Alkaline	1.5 V
NiMH	1.2 V
Lithium	1.5 V

Battery Life: >12 hours non-sourcing

Uses 4 alkaline AA (LR6) batteries.

>8 hours when sourcing 12 mA

Recharge Time: 16 hours* (Using Eneloop 2100 mA hr)

* Charging is done through USB, except when supplying loop power in mA, Int. Pwr. Mode.

ENCLOSURE

Weight: **689 g (24.3 oz)** Rating: IP65 Housing: Machined Aluminum

Weight is for dual sensor model with protective boot installed. LCD protected from impact damage by 0.5 mm (0.02") thick

polycarbonate lens

Keypad and Labels: UV Resistant Silicone

OPERATING TEMPERATURE

Temperature Range: -20 to 50° C (-4 to 122° F)

< 95% RH, non-condensing. No change in pressure, electrical, or temperature accuracy over operating temperature range Gauge must be zeroed to achieve rated specification.

STORAGE TEMPERATURE

Temperature Range: -40 to 75° C (-40 to 167° F)

Batteries should be removed if stored for more than one month.

SPECIAL FEATURES

The following requires the use of our free CrystalControl software

Remove: Unwanted pressure units.

Auto Off: Adjust automatic shutoff settings.

Calibration: Calibrate the modules and enter new Calibrated On and Calibration Due dates.

User Defined Unit: Define and display any pressure units not included, or to use the gauge to display force,

level or other pressure related parameters.

CERTIFICATIONS



HPC40 Series complies with the Electromagnetic Compatibility and the Pressure Equipment Directives.



HPC40 Series complies with the Australian Radiocommunications (Electromagnetic Compatibility) Standard 2008.

5488.H 2102 • HPC40 Series bar



RANGE & RESOLUTION TABLE

Display Resolution MPa mm H₂O kg/cm² 3BAR 3.0 x 0.0001 0.01 0.001 0.001 0.01 1 0.0001 10BAR 10 2.0 x 0.0001 0.01 0.00001 0.001 0.1 0.01 0.1 1 0.0001 0.1 0.001 30BAR 30 2.0 x 0.001 0.1 0.0001 0.01 0.01 0.1 100BAR 2.0 x 0.001 0.0001 0.1 0.1 0.001 300BAR 300 0.01 0.001 0.1 0.1 0.01 1.5 x 1 700BAR 700 1.5 x 0.01 1 0.001 1 0.01 1KBAR 0.01 0.01

(Add one digit of resolution for differential or the company of th	ial mode.)					
_	d Pressure BARO Option	Adapter	Temperature Sensor	Pump System*	Carrying Case~	AMETEK offers a variety of solutions for pressure generation and measurement. Our line of products for pressure gen-
HPC41(Single)	C41(Single) No (omit) 1/4 NPT (omit)			No Pump (omit)		eration includes everything from sma
HPC42 (Dual)	YesBARO	G 1/4 B BSP	PT100 Probe, -40 to 150 °C -T2	System AAXX	Aluminum (omit)	pneumatic hand pumps to a precision,
		M20x1.5 M20	STS050 Probe, -40 to 400 °C T3	System AAHX	WaterproofW	hydraulic pressure comparator capable
SAMPLE PART NUMBERS Sensors include 17025 System Calibration Certificate.					~ The Waterproof Case is	of generating up to 15 000 psi / 1000
				System BBHX	an option for Systems A, B, and C only.	bar/100 MPa.
HPC41-100BAR Single Sensor (100 bar) HPC40 with a 1/4" NPT pressure fitting.				System CCXX	The Waterproof Case is	Dai / 100 Mr a.
HPC42-300BAR-700BAR-BAR0-BSP-T3 Dual Sensor (300 bar/700 bar) HPC40 with the BARO option,				System CCHX	the only option for Systems	All of our pumps may be ordered as pa
a 1/4" BSP pressure fitting, and STS050 Probe temperature sensor.					G and H.	of a Pump System, complete with an
HPC42-100BAR-700BAR-GWX-W Dual Sensor (100 bar/700 bar) HPC40 with a 1/4" NPT				System DDWX		HPC40 Series and delivered in a sturdy
pressure fitting; a System G pump system; and a waterproof carrying case.						carrying case with custom insert.
	carrying caser	System FFOV		carrying case with custom insert.		
Ordering a Pump System Only Any pump system, carrying case, and connection fittings for an HPC40 Series calibrator may be ordered separately from the gauge. Enter HPC40-NONE followed by the Pump System part				System FFWV		*Refer to the following page for a more
				System GGOX		detailed description of each pump
				System GGWX		system.
number and the Carrying Case option code.						-,

5488.H 2102 • HPC40 Series bar Page 6 of 7

CPF Adapter Fitting is not included.





PUMP SYSTEMS OVERVIEW

Pump								Case Options	
System	Part Number	Pressure Range	Pneumatic	Hydraulic	Hand Pump	Bench Top	Included Pump	Aluminum	Waterproof (Pelican Case)
System A	AXX	0 to 30psi/2 bar	•		-		T-960-CPF	•	or)
	AHX	0 to 580 psi /40 bar	•		•		T-970-CPF	•	•
System B	BXX	-25 inHg to 30 psi /-0.85 to 2 bar	•		•		T-965-CPF	• (c	■
	внх	-27 inHg to 580 psi /-0.91 to 40 bar	-		-		T-975-CPF	•	•
System C	CXX	0 to 3000 psi /200 bar		Oil)	-		T-620-CPF	(c	■
System C	СНХ	0 to 5000 psi /350 bar		(Oil)	•		T-620H-CPF	•	•
System D	DOX	0 to 5000 psi/350 bar		■ (Oil)		•	P-018-CPF	•	
	DWX	0 to 5000 psi /350 bar		■ (Water)		-	1	•	
System E	EOX	0 to 10 000 psi /700 bar		■ (Oil)		•	P014-CPF	•	
System F	FOV	0 to 15 000 psi/1000 bar		■ (Oil)		-	T-1-CPF	•	
	FWV	0 to 15 000 psi/1000 bar		■ (Water)		-	2	-	
System G	GOX	0 to 15 000 psi / 1000 bar		(Oil)		•	GaugeCalHP		•
	GWX	0 to 15 000 psi/1000 bar		(Water)		-			•
System H	нох	-27 inHg to 580 psi /-0.91 to 40 bar	•		•		T-975-CPF — (and)		•
		0 to 5000 psi /350 bar		■ (Oil)	•		T-620H-CPF		•

© 2021 Crystal Engineering Corporation 708 Fiero Lane, Suite 9, San Luis Obispo, California 93401-8701

5488.H 2102 • HPC40 Series bar Page 7 of 7 AMETEK®
SENSORS. TEST & CALIBRATION